

Literacy Work Stations: "Max Has a Job"

These materials were created to support the Minnesota Literacy Council's Pre-Beginning ESL Curriculum. We invite you to adapt them for your own classrooms.

These curriculum materials support the lessons found here: <u>https://mnliteracy.org/sites/default/files/pre-</u> <u>beginning esl story bank.pdf</u>

AND <u>https://mnliteracy.org/tools/curriculum-lesson-</u> plans/pre-beginning-esl

Literacy Work Stations materials were developed by volunteers, Laura Mays, Kari Aukema and Georgia Gempler, and Open Door Learning Center Coordinator, Leah Hauge.

Contents

"Max Has a Job" story	2
Vocabulary answer key	3
Vocabulary cards	4
Comprehension answer key	5
Comprehension cards	6-7
Phonemic awareness answer key	8
Phonemic awareness cards	9

Directions to make Workstation contents

You will need cards for three separate activities: vocabulary, comprehension, and phonemic awareness. Each station will have an answer key, as well as the cards. Students at an earlier level can use the keys, and more advanced can flip them over and work independently.

Vocabulary

(1) Trim excess white space off the answer key. Laminate the answer key.

(2) Cut out the vocabulary cards. The pictures should be separate from the words. This will leave you 14 individual cards. The cards will also be laminated (before or after cutting, depending on your laminating machine).

Comprehension

(1) Trim excess white space off the answer key. Laminate the answer key.

(2) Cut out the individual sentence cards. They are color-coded to match the key. Like the vocabulary cards, they will be laminated.

Phonemic awareness

(1) Trim excess white space off the answer key. Make sure the answer key is the narrower table, as it will be easier for students who need the key to see the words they are forming. Laminate the key.

(2) The wider table is for the individual cards. Like the vocabulary cards, they should be individually cut up to make 16 separate cards that will be laminated.

Phonics

-See general teacher instructions for information on how to set up the phonics station.

Target Word Families, Letters/Sounds and Vocabulary: Word Family: -an (man, can, ran, fan) Target Letter/Sound: /m/, /f/ Vowel: long a, short a Vocabulary: job, work, money, Monday-Friday, week

These materials were created to support the Minnesota Literacy Council's Pre-Beginning ESL Curriculum. We invite you to adapt them for your own classrooms.

Max Has a Job

- 1. This is Max.
- 2. Max is a man.
- 3. Max is happy.
- 4. Max has a job.
- 5. Max goes to work.
- 6. Max works Monday to Friday.
- 7. Max works five days a week.
- 8. Max likes his job.
- 9. His job is good.
- 10. Max makes money.
- 11. Max gets money on Fridays.
- 12. Max is very happy on Fridays.



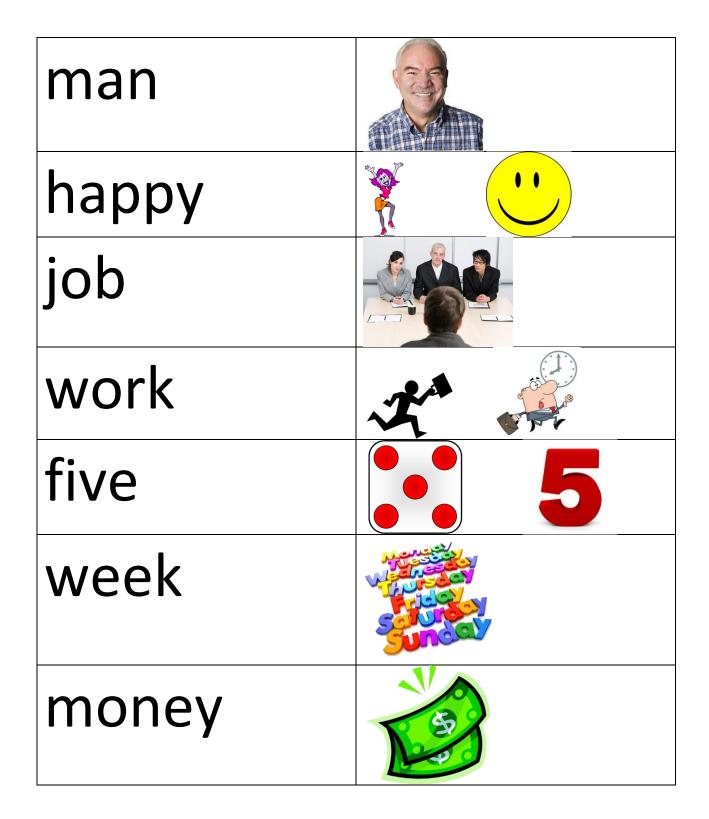
JANUARY 2013						
SUN	MON	TUE	WED.	THU	FILL.	SAT
		1	2	3	4	5
6	7	8	9	10	11	12
13	14	15	16	17	18	19
20	21	22	23	24	25	26
27	28	29	30	31		1

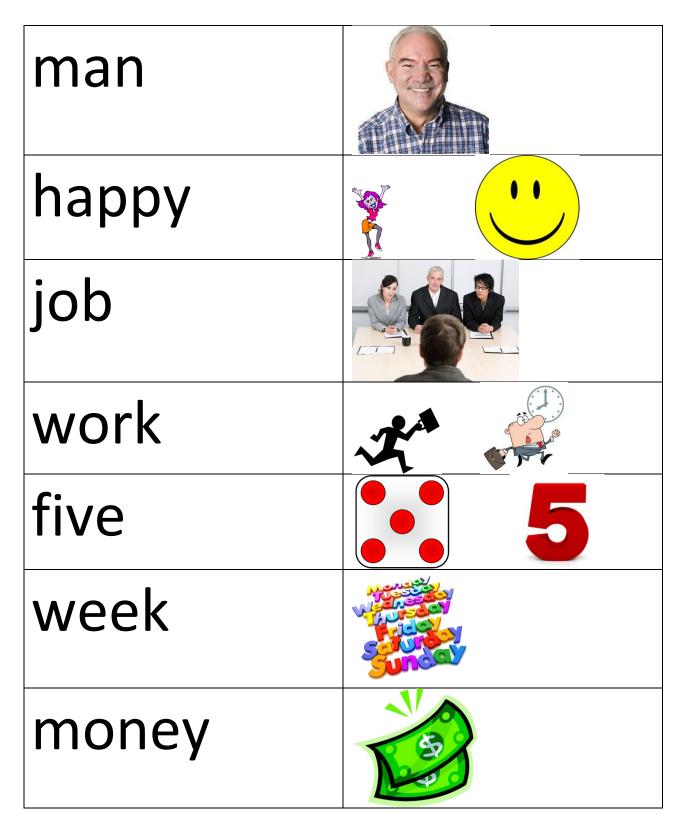


Jessica Grace Jones, Minnesota Literacy Council, 2013 p. 7

Pre-Beginning ESL Story Bank

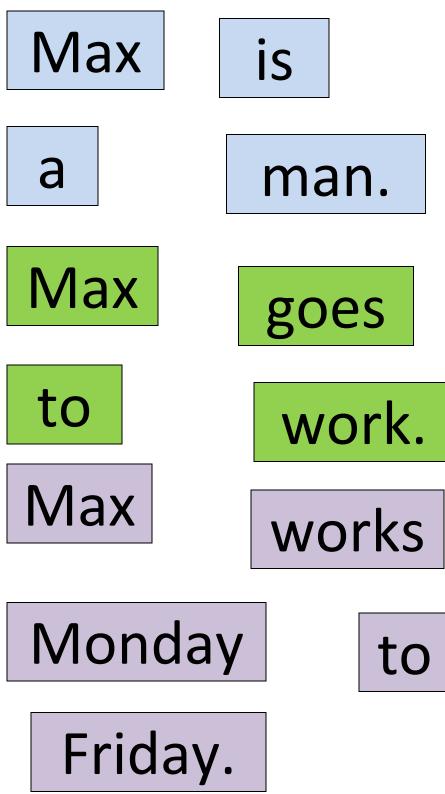
These materials were created to support the Minnesota Literacy Council's Pre-Beginning ESL Curriculum. We invite you to adapt them for your own classrooms.



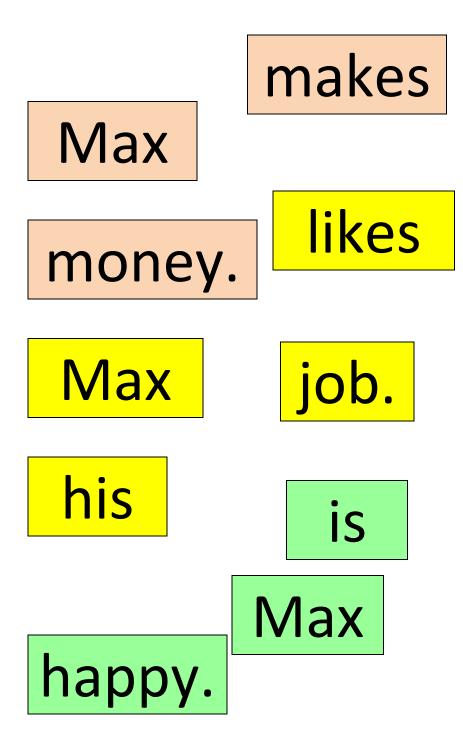


These materials were created to support the Minnesota Literacy Council's Pre-Beginning ESL Curriculum. We invite you to adapt them for your own classrooms.

Sentence Cards	Key						
Max		i	S	а		man.	
Max g		gc	es	to		work.	
Max	wo	orks	Mo	nday	to	Friday.	
Max		makes		m	money.		
Max	X	lik	es	his		job.	
M	ах		i	S	h	happy.	



These materials were created to support the Minnesota Literacy Council's Pre-Beginning ESL Curriculum. We invite you to adapt them for your own classrooms.



ma	n
h	арру
V	ery
wee	k
j	ob
m	oney
ge	t
goo	d

ma	n
h	арру
V	ery
wee	k
j	ob
m	oney
ge	t
goo	d

These materials were created to support the Minnesota Literacy Council's Pre-Beginning ESL Curriculum. We invite you to adapt them for your own classrooms.